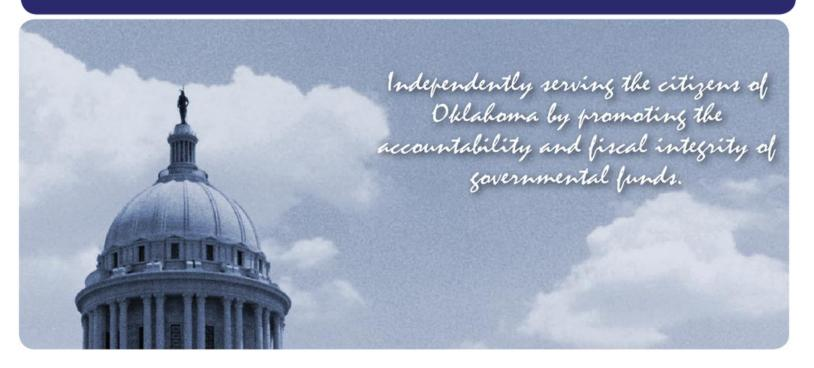
#### **CONTRACT AUDIT**

# OKLAHOMA HORSE RACING COMMISSION AUDIT REPORT OF GAMING OPERATIONS WILL ROGERS DOWNS AND REMINGTON PARK

November 2015





Oklahoma State Auditor & Inspector Gary A. Jones, CPA, CFE OKLAHOMA HORSE RACING COMMISSION AUDIT REPORT OF GAMING OPERATIONS WILL ROGERS DOWNS AND REMINGTON PARK NOVEMBER 2015

This publication, issued by the Oklahoma State Auditor and Inspector's Office as authorized by 74 O.S. § 212, has not been printed, but is available on the agency's website (<a href="www.sai.ok.gov">www.sai.ok.gov</a>) and in the Oklahoma Department of Libraries Publications Clearinghouse Digital Collection, pursuant to 74 O.S. § 3105.B.

.

### Oklahoma State Auditor & Inspector

2300 N. Lincoln Blvd. • State Capitol, Room 100 • Oklahoma City, OK 73105 • Phone: 405.521.3495 • Fax: 405.521.3426

December 11, 2015

#### TO THE MEMBERS OF THE OKLAHOMA HORSE RACING COMMISSION

Transmitted herewith is the Audit Report of Gaming Operations for Will Rogers Downs and Remington Park for the month of November 2015. The report is the result of our monitoring and data accumulation in accordance with the State Auditor and Inspector's contract with the Oklahoma Horse Racing Commission (OHRC) and Title 3A of the Oklahoma Statutes for Gaming.

The goal of the State Auditor and Inspector is to promote accountability and fiscal integrity in state and local government. Maintaining our independence as we provide this service to the taxpayers of Oklahoma is of utmost importance.

We wish to take this opportunity to express our appreciation for the assistance and cooperation extended to our Office during our engagement.

Sincerely,

GARY A. JONES, CPA, CFE

Sony afto

OKLAHOMA STATE AUDITOR & INSPECTOR

#### **TABLE OF CONTENTS**

	PAGE
STATE AUDITOR AND INSPECTOR LETTER	4
TOTAL GAMING REVENUE	5
COMPARISON OF PRIOR MONTH AND PRIOR YEAR MONTH	6
YEAR TO DATE GAMING TOTALS	7
WILL ROGERS DOWNS REVENUE	8
REMINGTON PARK REVENUE	9
PRIOR TWELVE MONTH GRAPH	10

2300 N. Lincoln Blvd. • State Capitol, Room 100 • Oklahoma City, OK 73105 • Phone: 405.521.3495 • Fax: 405.521.3426

### TO THE MEMBERS OF THE OKLAHOMA HORSE RACING COMMISSION

We performed an audit in accordance with the OHRC Gaming Contract and Title 3A of the Oklahoma Statutes for Gaming. The information presented in this report is derived from gaming data obtained from the gaming vendors and licensees located at Will Rogers Downs and Remington Park for the month of November 2015.

Because our procedures do not constitute an audit conducted in accordance with generally accepted auditing standards, we do not express such an opinion on the information. This report relates only to this information and does not extend to any financial statements of the racetracks or racinos.

In planning and performing these procedures, we considered the internal control structure of the gaming departments; however, our procedures were substantially less in scope than the procedures we would have applied if we had been engaged to express an opinion on the internal controls. Accordingly, we do not express an opinion on their internal control structure.

Sincerely,

GARY A. JONES, CPA, CFE

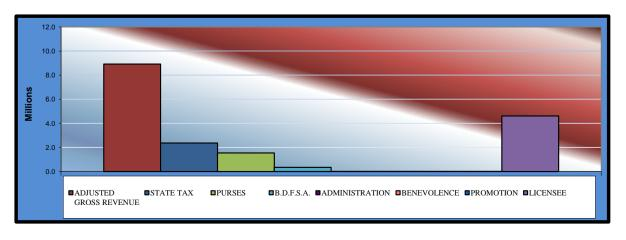
OKLAHOMA STATE AUDITOR & INSPECTOR

December 11, 2015

Song a do

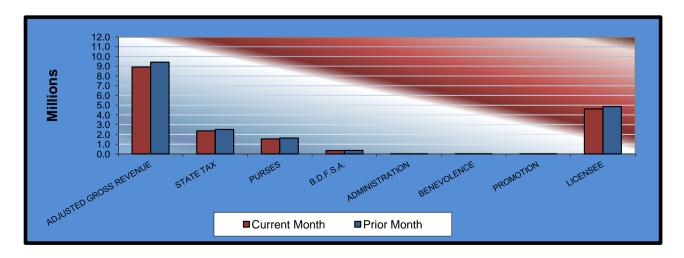
# Gaming at Oklahoma Horse Racing Tracks Will Rogers Downs and Remington Park Total Gaming Revenue November 2015

Gaming Days This Month	<u>TOTAL</u> 60	WILL ROGERS <u>DOWNS</u> 30	REMINGTON PARK 30
Adjusted Gross Revenue	\$8,922,573.81	\$1,550,635.67	\$7,371,938.14
State Tax			
Higher Education Trust Fund Education Reform	283,997.40 2,082,647.61	18,607.63 136,455.94	265,389.77 1,946,191.67
Purse Fund			
Purses			
Thoroughbred	773,683.12	202,357.91	571,325.21
Quarterhorse	686,185.41	185,262.21	500,923.20
Paint & Appaloosa	85,826.38	20,584.73	65,241.65
Breeding Development Fund			
Special Account			
Thoroughbred	171,861.27	24,422.51	147,438.76
Quarterhorse	164,804.60	18,840.22	145,964.38
Paint & Appaloosa	8,728.10	2,093.36	6,634.74
Administration The results breed	0.607.00	2 225 05	7 274 04
Thoroughbred Quarterhorse	9,697.89	2,325.95	7,371.94
Paint & Appaloosa	8,728.10 969.79	2,093.36 232.60	6,634.74 737.19
Benevolence	909.79	232.00	737.19
Thoroughbred	4,848.95	1,162.98	3,685.97
Quarterhorse	4,364.05	1,046.68	3,317.37
Paint & Appaloosa	484.90	116.29	368.61
Promotions	10 1100	1.0.20	000.01
Thoroughbred	9,697.89	2,325.95	7,371.94
Quarterhorse	8,728.10	2,093.36	6,634.74
Paint & Appaloosa	969.79	232.60	737.19
Licensee	\$4,616,350.46	\$930,381.39	\$3,685,969.07



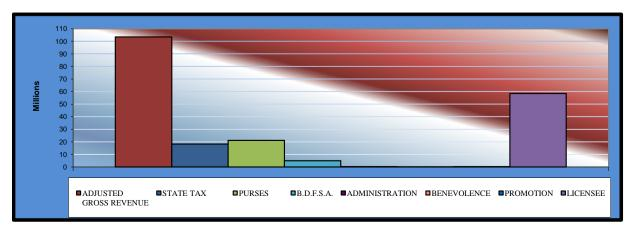
## Gaming at Oklahoma Horse Racing Tracks Will Rogers Downs and Remington Park Comparison of Prior Month and Prior Year Month November 2015

	<u>TOTAL</u>	PRIOR MONTH	% <u>CHANGE</u>	PRIOR YEAR	% CHANGE
Gaming Days	60	62	-3.23%	60	0.00%
Adjusted Gross Revenue	\$8,922,573.81	\$9,411,506.63	-5.20%	\$8,812,846.35	1.25%
State Tax					
Higher Education Trust Fund	283,997.40	301,931.54	-5.94%	289,723.98	-1.98%
Education Reform	2,082,647.61	2,214,164.63	-5.94%	2,124,642.48	-1.98%
Purse Fund					
<u>Purses</u>					
Thoroughbred	773,683.12	810,841.02	-4.58%	743,809.78	4.02%
Quarterhorse	686,185.41	718,694.38	-4.52%	657,954.61	4.29%
Paint & Appaloosa	85,826.38	90,092.12	-4.73%	83,071.09	3.32%
Breeding Development Fund					
Special Account					
Thoroughbred	171,861.27	181,698.85	-5.41%	171,380.32	0.28%
Quarterhorse	164,804.60	174,591.49	-5.61%	165,716.47	-0.55%
Paint & Appaloosa	8,728.10	9,161.91	-4.73%	8,447.92	3.32%
<u>Administration</u>					
Thoroughbred	9,697.89	10,179.90	-4.73%	9,386.56	3.32%
Quarterhorse	8,728.10	9,161.91	-4.73%	8,447.91	3.32%
Paint & Appaloosa	969.79	1,017.96	-4.73%	938.64	3.32%
<u>Benevolence</u>					
Thoroughbred	4,848.95	5,089.96	-4.74%	4,693.31	3.32%
Quarterhorse	4,364.05	4,580.95	-4.73%	4,223.94	3.32%
Paint & Appaloosa	484.90	509.02	-4.74%	469.33	3.32%
<u>Promotions</u>					
Thoroughbred	9,697.89	10,179.90	-4.73%	9,386.56	3.32%
Quarterhorse	8,728.10	9,161.91	-4.73%	8,447.91	3.32%
Paint & Appaloosa	969.79	1,017.97	-4.73%	938.64	3.32%
Licensee	\$4,616,350.46	\$4,859,431.21	-5.00%	\$4,521,166.90	2.11%



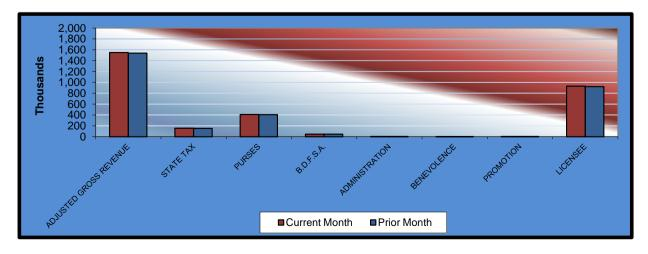
# Gaming at Oklahoma Horse Racing Tracks Will Rogers Downs and Remington Park Year to Date Gaming Totals November 2015

Gaming Days This Year	<b>TOTAL</b> 668	WILL ROGERS DOWNS 334	REMINGTON PARK 334
Adjusted Gross Revenue	<u>\$103,504,672.95</u>	\$16,789,160.24	\$86,715,512.71
State Tax			
Higher Education Trust Fund	2,183,228.35	201,469.90	1,981,758.45
Education Reform	16,010,341.46	1,477,446.10	14,532,895.36
Purse Fund			
Purses			
Thoroughbred	10,631,437.57	1,973,485.33	8,657,952.24
Quarterhorse	9,397,828.97	1,806,759.88	7,591,069.09
Paint & Appaloosa	1,189,433.32	200,751.04	988,682.28
Breeding Development Fund			
Special Account			
Thoroughbred	2,472,489.55	238,179.32	2,234,310.23
Quarterhorse	2,395,705.44	183,738.29	2,211,967.15
Paint & Appaloosa	120,959.42	20,415.45	100,543.97
Administration	40400007	00 000 70	444 745 54
Thoroughbred	134,399.27	22,683.76	111,715.51
Quarterhorse	120,959.37	20,415.40	100,543.97
Paint & Appaloosa	13,439.98	2,268.43	11,171.55
Benevolence Thoroughbrod	67,199.60	11,341.84	55,857.76
Thoroughbred Quarterhorse	60,479.58	10,207.62	50,271.96
Paint & Appaloosa	6,719.95	1,134.17	5,585.78
Promotions	0,7 19.93	1,104.17	3,303.70
Thoroughbred	134,399.27	22,683.76	111,715.51
Quarterhorse	120,959.37	20,415.40	100,543.97
Paint & Appaloosa	13,439.99	2,268.43	11,171.56
Licensee	\$58,431,252.49	\$10,573,496.12	\$47,857,756.37



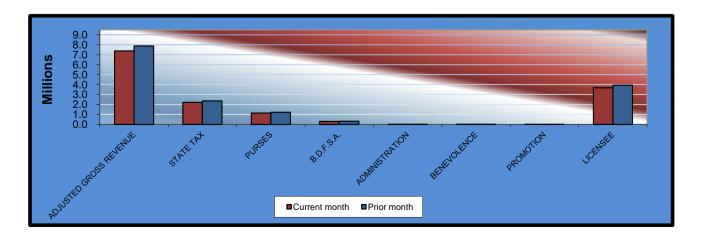
## Gaming at Oklahoma Horse Racing Tracks Will Rogers Downs and Remington Park Will Rogers Downs Revenue November 2015

Will Rogers Downs Gaming Days	CURRENT MONTH 30	PRIOR MONTH 31	% <u>CHANGE</u> -3.23%	November <u>2014</u> 30	% CHANGE 0.00%
• ,					
Adjusted Gross Revenue	\$1,550,635.67	\$1,536,779.03	0.90%	\$1,147,437.21	35.14%
State Tax					
Higher Education Trust Fund	18,607.63	18,441.35	0.90%	13,769.25	35.14%
Education Reform	136,455.94	135,236.54	0.90%	100,974.47	35.14%
Purse Fund					
<u>Purses</u>					
Thoroughbred	202,357.91	200,549.63	0.90%	149,740.57	35.14%
Quarterhorse	185,262.21	183,606.64	0.90%	137,090.06	35.14%
Paint & Appaloosa	20,584.73	20,400.78	0.90%	15,232.22	35.14%
Breeding Development Fund					
Special Account					
Thoroughbred	24,422.51	24,204.30	0.90%	18,072.14	35.14%
Quarterhorse	18,840.22	18,671.88	0.90%	13,941.37	35.14%
Paint & Appaloosa	2,093.36	2,074.66	0.90%	1,549.05	35.14%
<u>Administration</u>					
Thoroughbred	2,325.95	2,305.17	0.90%	1,721.15	35.14%
Quarterhorse	2,093.36	2,074.66	0.90%	1,549.04	35.14%
Paint & Appaloosa	232.60	230.49	0.92%	172.10	35.15%
<u>Benevolence</u>					
Thoroughbred	1,162.98	1,152.60	0.90%	860.60	35.14%
Quarterhorse	1,046.68	1,037.32	0.90%	774.51	35.14%
Paint & Appaloosa	116.29	115.28	0.88%	86.06	35.13%
<u>Promotions</u>					
Thoroughbred	2,325.95	2,305.17	0.90%	1,721.15	35.14%
Quarterhorse	2,093.36	2,074.66	0.90%	1,549.04	35.14%
Paint & Appaloosa	232.60	230.49	0.92%	172.10	35.15%
Licensee	\$930,381.39	\$922,067.41	0.90%	\$688,462.33	35.14%

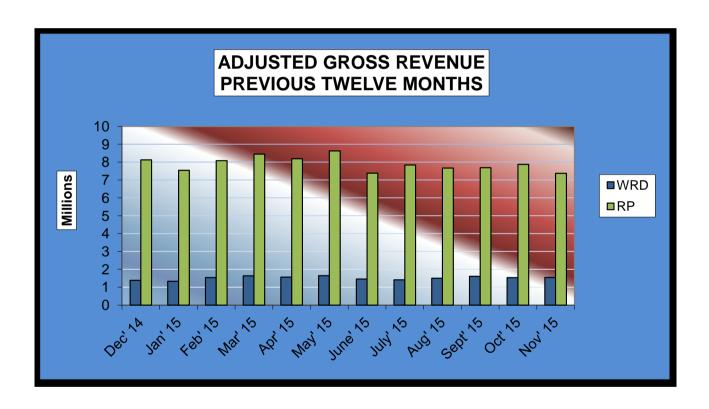


## Gaming at Oklahoma Horse Racing Tracks Will Rogers Downs and Remington Park Remington Park Revenue November 2015

Remington Park	CURRENT	PRIOR	%	November	%
Gaming Days	<b>MONTH</b> 30	<u><b>MONTH</b></u> 31	<u>CHANGE</u> -3.23%	<b>2014</b> 30	0.00%
Adjusted Gross Revenue	\$ 7,371,938.14	\$7,874,727.60	-6.38%	\$7,665,409.14	-3.83%
State Tax					
Higher Education Trust Fund	265,389.77	283,490.19	-6.38%	275,954.73	-3.83%
Education Reform	1,946,191.67	2,078,928.09	-6.38%	2,023,668.01	-3.83%
Purse Fund					
<u>Purses</u>					
Thoroughbred	571,325.21	610,291.39	-6.38%	594,069.21	-3.83%
Quarterhorse	500,923.20	535,087.74	-6.38%	520,864.55	-3.83%
Paint & Appaloosa	65,241.65	69,691.34	-6.38%	67,838.87	-3.83%
Breeding Development Fund					
Special Account					
Thoroughbred	147,438.76	157,494.55	-6.38%	153,308.18	-3.83%
Quarterhorse	145,964.38	155,919.61	-6.38%	151,775.10	-3.83%
Paint & Appaloosa	6,634.74	7,087.25	-6.38%	6,898.87	-3.83%
<u>Administration</u>					
Thoroughbred	7,371.94	7,874.73	-6.38%	7,665.41	-3.83%
Quarterhorse	6,634.74	7,087.25	-6.38%	6,898.87	-3.83%
Paint & Appaloosa	737.19	787.47	-6.39%	766.54	-3.83%
<u>Benevolence</u>					
Thoroughbred	3,685.97	3,937.36	-6.38%	3,832.71	-3.83%
Quarterhorse	3,317.37	3,543.63	-6.38%	3,449.43	-3.83%
Paint & Appaloosa	368.61	393.74	-6.38%	383.27	-3.82%
<u>Promotions</u>					
Thoroughbred	7,371.94	7,874.73	-6.38%	7,665.41	-3.83%
Quarterhorse	6,634.74	7,087.25	-6.38%	6,898.87	-3.83%
Paint & Appaloosa	737.19	787.48	-6.39%	766.54	-3.83%
Licensee	\$ 3,685,969.07	\$3,937,363.80	-6.38%	\$3,832,704.57	-3.83%



### Gaming at Oklahoma Horse Racing Tracks Will Rogers Downs and Remington Park Prior Twelve Month Graph November 2015





#### OFFICE OF THE STATE AUDITOR & INSPECTOR 2300 N. LINCOLN BOULEVARD, ROOM 100 OKLAHOMA CITY, OK 73105-4896

WWW.SAI.OK.GOV